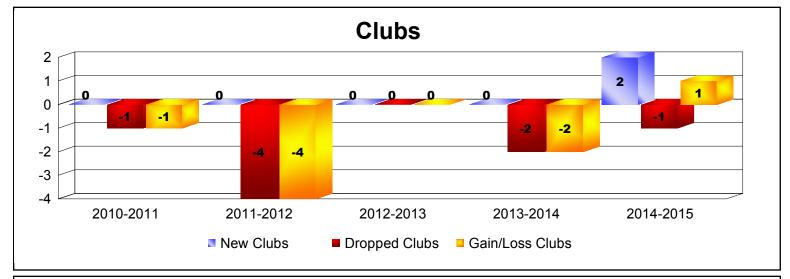
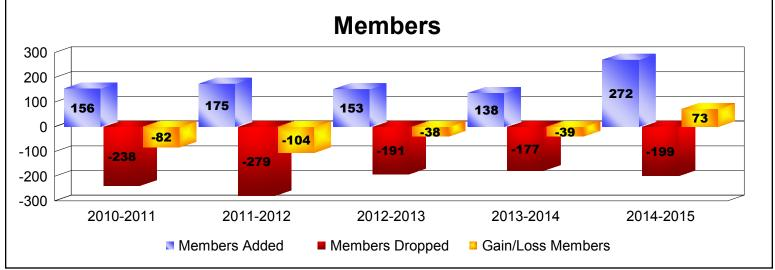
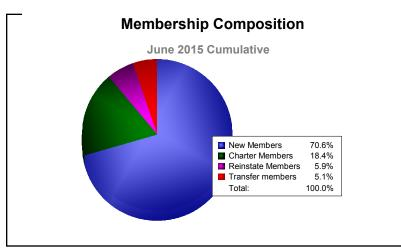
District 4 C2

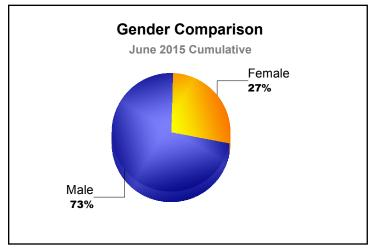
As of June 2015 Cumulative

Year	New Clubs	Dropped Clubs	Gain/ Loss Clubs	New Members	Charter Members	Reinstate Members	Transfer Members	Total Member Added	Total Members Dropped	Gain/ Loss Members
2010-2011	0	-1	-1	131	0	14	11	156	-238	-82
2011-2012	0	-4	-4	125	0	36	14	175	-279	-104
2012-2013	0	0	0	135	0	12	6	153	-191	-38
2013-2014	0	-2	-2	119	0	8	11	138	-177	-39
2014-2015	2	-1	1	192	50	16	14	272	-199	73
Average	0	-2	-1	140	10	17	11	179	-217	-38









MBR0065 Page 1 of 1 7/23/2015 9:07:15AM